SPECIFICATION SHEET

PRODUCT # SL314-AB

Housing: Crafted from cast brass and PBT

injection molded housing.

Lens: Lens flush with the fixture so water

cannot puddle. Frosted lens reduces

glare and gives softer illumination.

Socket: High Temperature ceramic socket

with nickel contacts.

Lamp: MR-16 Lamp type, Max wattage 25W Or

G-4 Lamp type, Max wattage 25W.

A thick rubber gasket between cover and

poly box for a water tight seal.

3' #18/2 Direct bury landscape lighting Wiring:

wire with UL listed, Pre-stripped

hub-ready leads for quick installation.

Flush Mount PBT Injection molded Mounting:

Housing.

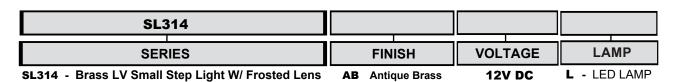
A remote 12V or 24V transformer **Electrical Notes:**

> required, may be ordered to Elram, Inc. separately. Voltage range for 12V halogen lamps are 11V-12.5V.

Voltage range for LED lamps are 9V-17V. Wire Connectors required.

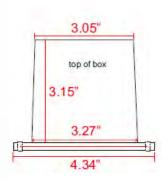
Hardware: Hexagonal crew fix to part

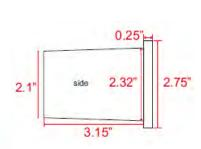
Warranty: Limited lifetime Warranty





Gasket:





ACCESSORIES

Grilled Cover with Frosted Lens

